

Results of the Employee Engagement Survey for UK Supreme Court, November 2012

Produced by People Insight in November 2012



Tel: 0870 742 4810

Email: enquiry@peopleinsight.co.uk Website: www.peopleinsight.co.uk

Contents	
Introduction	2
Your Engagement Score	3
Engagement Themes	4
Highs and Lows	5
Results by Survey Section	6
Traffic light system - explanation	15





Introduction

About the survey

An external company, People Insight Ltd, was commissioned to undertake the survey. The questionnaire was designed to measure people's attitudes and beliefs concerning key employee engagement issues.

Each section of the survey contained a series of statements to which respondents were asked to indicate their level of agreement from a five point likert scale (strongly agree to strongly disagree).

Survey response rates

The survey was completed in November 2012 and achieved an overall response rate of 92%. 39 staff were invited to take part in the survey and 36 responses were received.

This is an excellent response rate and gives a good degree of confidence in the results.

Symbols used in this report

A traffic light system is used to indicate:

G areas of strength

A areas for development

R areas of weakness

indicates what percentage of the total answers for this question were positive

indicates what percentage of the total answers for this question were negative

Indicates where we are unable to comment due to lack of data or to maintain confidentiality of respondents

A series of arrows are used to indicate relative performance against the Benchmark:

indicates a performance at least 10% better than the Benchmark average

indicates a performance at least 5% and less than 10% better than the Benchmark average

indicates a performance at least 3% and less than 5% better than the Benchmark average

indicates a performance within 3% of the Benchmark average

indicates a performance at least 3% and less than 5% worse than the Benchmark average

indicates a performance at least 5% and less than 10% worse than the Benchmark average

indicates a performance at least 10% worse than the Benchmark average

A series of datatables accompany this report outlining the results by survey section broken down by variable. As can be seen, there are variations in results across the organisation which ought to be considered as part of the interpretation and action planning process.

Numbers:

Please note that all numbers in this report have been rounded to the closest whole number.



Your Engagement Score

Why measure engagement?

Employee engagement has been proven to positively impact on organisation results, across all sectors. In particular, a high level of employee engagement has been shown to lead to improved productivity, quality and customer satisfaction (and of course for commercial organisations increased profit), whilst reduced absence and lower staff turnover are amongst many of the other benefits.

Your survey has been designed to measure the extent to which your people are engaged and alongside this to measure the drivers of employee engagement (i.e. the things that when done well tend to engage employees). We have analysed these below and compared your results with other organisations in our benchmarking group.

Your benchmarked engagement score: 77%

Your benchmarked engagement score is the headline result for your survey and is presented as a single measure of employee engagement. For the purpose of calculating this score we only include questions where a sufficient number of comparable surveys have used the same question.

Your engagement score compared with our benchmark group is shown below:

Your	Variance	Variance	Benchmark
Score	Arrow	Actual	Score
77%	-	1%	76%

This is broadly in line with our benchmark group.

Measuring engagement with... People Insight Employee Engagement Model ©

Engagement Drivers

- Goal clarity
- Task satisfaction
- Employee involvement
- Teamwork
- · Learning & development
- Recognition & reward
- Leadership & management
- Resources & support



Engagement Outcomes

- Pride in the organisation
- · Commitment to long term career
- High levels of discretionary effort
- Willingness to recommend and advocate the organisation
- Care about the future of the organisation

Results

- Better quality products and services
- Reduced wastage and costs
- Increased productivity per employee
- Increased profitability
- High levels of customer satisfaction
- Organisation strategies and plans delivered

Engagement score key questions

The questions below are used to derive your engagement score. Benchmarking results for these are also shown.	Your Score	Variance Arrow	Variance Actual	Benchmark Score
I am proud to say I work for the UK Supreme Court	86%	† †	9%	77%
I would still like to be working at the UK Supreme Court in two years' time	58%	444	-10%	68%
Working here makes me want to do the best work I can	78%	_	1%	77%
If asked, I would recommend to friends and family that the UK Supreme Court is a good place to work	78%	† † †	10%	68%
I care about the future of the UK Supreme Court	83%	ţţ	-6%	89%



Scores by engagement theme

Your overall engagement score is the result of a number of factors, many of which can be directly influenced or controlled by management. These are often called engagement drivers, and are the things that when done well tend to motivate, inspire and engage employees. Your survey measured a wide range of engagement drivers and these have been grouped into themes depending upon where they appeared in your survey. These themes are often useful as the focus for action planning.

Your benchmarking results for each theme are summarised below. These scores have been calculated as the average score for all engagement driver questions within each theme.

Please note that for benchmarking purposes we only include questions in this analysis where a sufficient number of comparable surveys have used the same question.

Engagement Theme	Your Score	Variance Arrow	Variance Actual	Benchmark Score
Goal Clarity	83%	† † †	10%	73%
Task Satisfaction	72%	_	-2%	74%
Employee Involvement	71%	1	4%	67%
Teamwork	65%	ţţ	-7%	72%
Learning & development	64%	† †	6%	58%
Recognition & reward	57%	† †	7%	50%
Management effectiveness	76%	† †	9%	67%
Employee support	83%	† † †	16%	67%

Considerations for action planning

Many clients use the overall engagement score as the starting point for action planning. Your score is currently 77%, which is broadly in line with (+ 3% to - 3%) our benchmarking norms. The questions to consider as part of action planning can include:

- Are we happy with this score? What would we like it to be in 12 months time?
- What do the driver scores tell us in terms of why our overall engagement score is 77%?
 - O What are we doing particularly well?
 - O What themes are showing up as weaknesses?
 - O What would we like the scores to be for each theme in 12 months time?
 - O What actions do we need to take to get there?

As you will see from the more detailed datatable analyses, results may vary quite considerably from one employee group to another, and so these questions often need to be discussed at both the overall organisation level and also further down, within individual teams and departments.

It is often useful to generate action plans at each of these levels to reflect the different priorities and needs that exist. Involving a range of staff in the action planning process often helps in ensuring not only that the right actions are taken, but also that people understand why they are being taken and are inclined to support them.



Highs and Lows

This section highlights the ten questions that received the most positive responses from respondents, and the ten questions that received the most negative responses. This may help you to identify the things that you are doing well, and should celebrate, and the things that, when compared to your other results, may need attention.

	op 10 results uestions with the most positive responses	0			ottom 10 results uestions with the most negative responses	0	
1.	I understand the aims and objectives of the UK Supreme Court	100%	0%	1.	Communication within the UK Supreme Court is good	58%	28%
2.	I understand how the work I do helps the UK Supreme Court to achieve its aims	94%	3%	2.	I think the pay I receive compares favourably with others in the Civil Service	33%	25%
3.	I have the knowledge and skills I need to do my job	89%	0%	3.	I think the benefits I receive compare favourably with others in the Civil Service	42%	22%
4.	I am satisfied with the flexibility of my hours	89%	3%	4.	My job makes the best use of the skills and abilities that I have	61%	22%
5.	I am able to strike the right balance between my work and home life	89%	3%	5.	I have the right opportunities to learn and grow at work	47%	19%
6.	I am clear about what I am expected to achieve in my job	89%	6%	6.	We are good at sharing ideas	56%	19%
7.	I am proud to say I work for the UK Supreme Court	86%	0%	7.	I believe action will be taken as a result of this survey	56%	17%
8.	I care about the future of the UK Supreme Court	83%	0%	8.	I would still like to be working at the UK Supreme Court in two years' time	58%	17%
9.	I have the equipment and resources I need to do my work properly	83%	6%	9.	I find my work challenging	69%	17%
10.	I am proud of the work I do	83%	6%	10.	I am encouraged to suggest new ideas for improvements	69%	17%
11.	I have the freedom I need to get on with my job	83%	6%				

Results by survey section

This section of the report shows you the percentage responses to each of the survey questions, by survey section. An algorithm is used to identify strengths, areas for development, and weaknesses. This takes into account all responses to each question, whether positive, negative, or neutral. The number to the left of each question represents the number of respondents answering that question.

Goal Clarity

G	Strengths	Strongly agree	Agree	Neither agree nor disagree	Disagree	Strongly disagree
36	I understand the aims and objectives of the UK Supreme Court	50%	50%	0%	0%	0%
36	I am clear about what I am expected to achieve in my job	61%	28%	6%	6%	0%
36	I understand how the work I do helps the UK Supreme Court to achieve its aims	50%	44%	3%	3%	0%
36	I know how well the UK Supreme Court is doing against its aims and objectives	36%	36%	14%	14%	0%
A	Areas for development	Strongly agree	Agree	Neither agree nor disagree	Disagree	Strongly disagree
36	Communication within the UK Supreme Court is good	22%	36%	14%	14%	14%
Secti	on Averages	Strongly agree	Agree	Neither agree nor disagree	Disagree	Strongly disagree
(% base	d on all replies (180) to all questions (5) in the Section)	44%	39%	7%	7%	3%





Task Satisfaction

G	Strengths	Strongly agree	Agree	Neither agree nor disagree	Disagree	Strongly disagree
36	I enjoy my work	50%	28%	11%	3%	8%
36	My job makes the best use of the skills and abilities that I have	33%	28%	17%	14%	8%
36	I am proud of the work I do	50%	33%	11%	0%	6%
36	I find my work challenging	36%	33%	14%	11%	6%
36	I get a sense of achievement from working at the UK Supreme Court	47%	22%	22%	6%	3%
Secti	on Averages	Strongly agree	Agree	Neither agree nor disagree	Disagree	Strongly disagree
(% base	d on all replies (180) to all questions (5) in the Section)	43%	29%	15%	7%	6%



Employee Involvement

G	Strengths	Strongly agree	Agree	Neither agree nor disagree	Disagree	Strongly disagree
36	My opinion is sought on decisions that affect my work	39%	33%	11%	8%	8%
36	I have responsibility for decisions regarding my work	39%	33%	19%	3%	6%
36	I have the freedom I need to get on with my job	39%	44%	11%	3%	3%
36	I am encouraged to suggest new ideas for improvements	42%	28%	14%	11%	6%
A 36	Areas for development I believe action will be taken as a result of this survey	Strongly agree 33%	Agree 22%	Neither agree nor disagree 28%	Disagree 11%	Strongly disagree 6%
Secti	on Averages	Strongly agree	Agree	Neither agree nor disagree	Disagree	Strongly disagree
(% base	ed on all replies (180) to all questions (5) in the Section)	38%	32%	17%	7%	6%



Teamwork

(% base	ed on all replies (180) to all questions (5) in the Section)	26%	39%	22%	8%	5%
Secti	on Averages	Strongly agree	Agree	Neither agree nor disagree	Disagree	Strongly disagree
36	We are good at sharing ideas	25%	31%	25%	8%	11%
36	Morale in my immediate team is very good	25%	36%	25%	8%	6%
36	People in my immediate team work well together	31%	31%	25%	8%	6%
A	Areas for development	Strongly agree	Agree	Neither agree nor disagree	Disagree	Strongly disagree
36	People I work with deliver what they say they will	19%	53%	19%	6%	3%
36	Our team has clear aims and objectives	31%	44%	14%	11%	0%
G	Strengths	Strongly agree	Agree	Neither agree nor disagree	Disagree	Strongly disagree



Learning & development

G	Strengths	Strongly agree	Agree	Neither agree nor disagree	Disagree	Strongly disagree
36	I have received the training and development I need to do my job well	33%	44%	22%	0%	0%
36	I have the knowledge and skills I need to do my job	42%	47%	11%	0%	0%
36	I have received the training and development I need to develop in my career at the UK Supreme Court	28%	33%	31%	3%	6%
A	Areas for development	Strongly agree	Agree	Neither agree nor disagree	Disagree	Strongly disagree
36	I have the right opportunities to learn and grow at work	22%	25%	33%	14%	6%
ß	Weaknesses	Strongly agree	Agree	Neither agree nor disagree	Disagree	Strongly disagree
36	My career development aspirations at the UK Supreme Court are being met	22%	22%	42%	8%	6%
Secti	on Averages	Strongly agree	Agree	Neither agree nor disagree	Disagree	Strongly disagree
(% base	d on all replies (180) to all questions (5) in the Section)	29%	34%	28%	5%	3%



Recognition & reward

G	Strengths	Strongly agree	Agree	Neither agree nor disagree	Disagree	Strongly disagree
36	In the last week, I have received thanks or praise for doing good work	39%	42%	11%	3%	6%
36	I feel valued and recognised for the work that I do	47%	25%	11%	14%	3%
<u>A</u>	Areas for development	Strongly agree	Agree	Neither agree nor disagree	Disagree	Strongly disagree
36	I think the benefits I receive compare favourably with others in the Civil Service	11%	31%	36%	17%	6%
R	Weaknesses	Strongly agree	Agree	Neither agree nor disagree	Disagree	Strongly disagree
36	I think the pay I receive compares favourably with others in the Civil Service	11%	22%	42%	14%	11%
Secti	on Averages	Strongly agree	Agree	Neither agree nor disagree	Disagree	Strongly disagree
(% base	d on all replies (144) to all questions (4) in the Section)	27%	30%	25%	12%	6%



Management effectiveness

G	Strengths	Strongly agree	Agree	Neither agree nor disagree	Disagree	Strongly disagree
36	My manager communicates clearly what is expected of me	33%	47%	11%	6%	3%
36	My manager shows appreciation for the work I do	39%	39%	14%	6%	3%
36	My manager treats people fairly and with respect	33%	50%	8%	3%	6%
36	My manager gives me regular feedback on how I am doing	39%	33%	17%	11%	0%
36	My manager takes time to coach me and develop my skills	11%	53%	22%	8%	6%
Secti	on Averages	Strongly agree	Agree	Neither agree nor disagree	Disagree	Strongly disagree
(% base	ed on all replies (180) to all questions (5) in the Section)	31%	44%	14%	7%	3%



Employee support

G	Strengths	Strongly agree	Agree	Neither agree nor disagree	Disagree	Strongly disagree
36	I have the equipment and resources I need to do my work properly	28%	56%	11%	6%	0%
36	I am satisfied with the physical environment in which I work	42%	33%	14%	8%	3%
36	I am able to strike the right balance between my work and home life	28%	61%	8%	0%	3%
36	I am satisfied with the flexibility of my hours	31%	58%	8%	3%	0%
36	My workload is reasonable	31%	47%	8%	8%	6%
Section Averages		Strongly agree	Agree	Neither agree nor disagree	Disagree	Strongly disagree
(% based on all replies (180) to all questions (5) in the Section)		32%	51%	10%	5%	2%



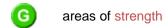
Engagement outcomes

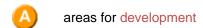
G	Strengths	Strongly agree	Agree	Neither agree nor disagree	Disagree	Strongly disagree
36	I am proud to say I work for the UK Supreme Court	67%	19%	14%	0%	0%
36	Working here makes me want to do the best work I can	53%	25%	14%	0%	8%
36	If asked, I would recommend to friends and family that the UK Supreme Court is a good place to work	47%	31%	14%	3%	6%
36	I care about the future of the UK Supreme Court	61%	22%	17%	0%	0%
A	Areas for development	Strongly agree	Agree	Neither agree nor disagree	Disagree	Strongly disagree
36	I would still like to be working at the UK Supreme Court in two years' time	44%	14%	25%	8%	8%
				Neither		
Section Averages		Strongly agree	Agree	agree nor disagree	Disagree	Strongly disagree
(% based on all replies (180) to all questions (5) in the Section)		54%	22%	17%	2%	4%

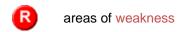


Traffic light system - explanation

Throughout our reports, a traffic light system is used to indicate:







The traffic lights are calculated by an algorithm that takes into account all responses to each question, and performs the following functions:

- Reviews the percentage of respondents that 'neither agree nor disagree' with a given question (where this
 option exists)
- Then reviews the ratio of respondents that agree/disagree with the question
- Then applies a traffic light based on a stepped scale. Within this scale, the higher the percentage of respondents that 'neither agree nor disagree' with a question the higher the ratio of respondents agreeing/disagreeing needs to be to move the result from a red, to an amber, to a green.
- Where the option 'neither agree nor disagree' is not present, the algorithm reviews the ratio of agree/disagree responses, and again uses a stepped scale to determine whether to apply a red, amber or green traffic light.